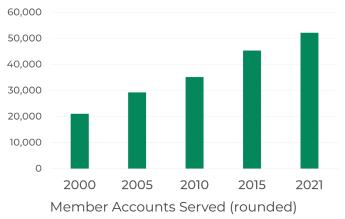
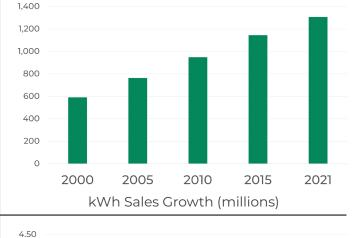
COMPARATIVE STATISTICS

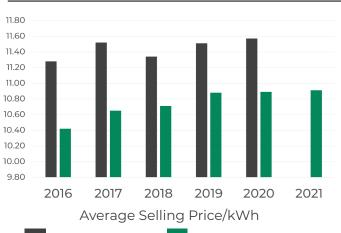
	2021	2020	% Change
Member accounts served	55,199	53,421	3.3%
Total energy (kWh) sold	1,308,492,319	1,259,066,507	3.9%
Revenues	\$142,707,573	\$137,051,335	4.1%
*Avg. selling prices per kWh sold	\$0.1091	\$0.1089	0.2%
**Power cost per kWh purchased	\$0.0779	\$0.0783	-0.5%
***Operating cost per kWh sold	\$0.0223	\$0.0230	-2.7%
Employees (full-time)	92	93	0.0%

*2020 U.S. median 11.27¢, **2020 U.S. median 6.46¢, ***2020 U.S. median 4.13¢

Cass County Electric







U.S. Cooperatives

